

# CLIFTON SKY

## BLOCK 2 CLIFTON ADJACENT "KHADIJA TOWER" PURELY RESIDENTIAL PROJECT





## **PROJECT FEATURES**

#### 3 Bedroom Apartment on upper floor

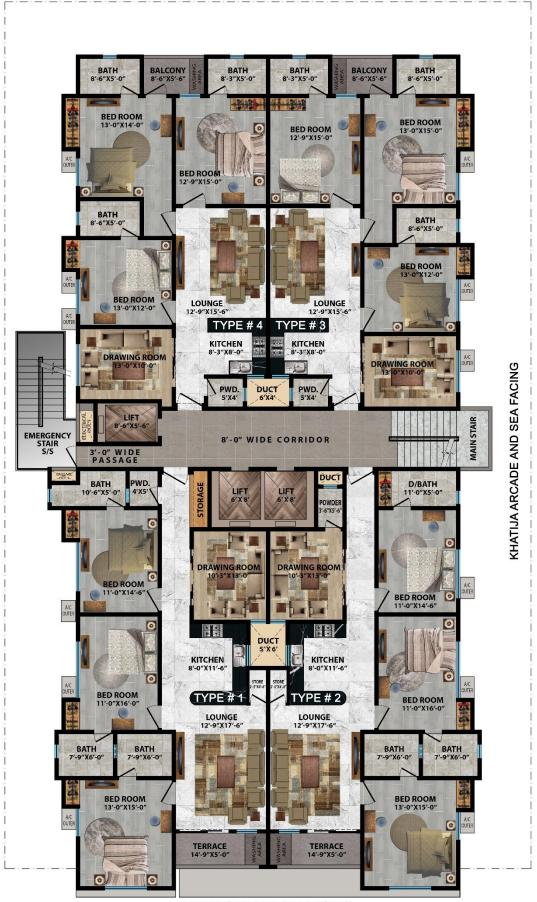
 ${\cal B}$ 

#### Residential Duplex Villas at Ground Floor

- Car Parking.
- Party Hall and GYM.
- R.O Plant (if Water TDS <=35000), Generator, 24 Hours CCTV.
- Modern Sea Facing Apartments with all latest material.
- 3 High Speed Lifts.
- Highly interior designed Reception and reception Lobby.
- Fire Fighting Equipment and much more.



#### **APARTMENT PLANNING**



MAIN ROAD AND SEA FACING

## **PRICE LIST**


#### <u>3 BED + DRAWING + LOUNGE</u>



TYPE **#** 1 2350 Sqft (Gross) **4,65,00,000** 



TYPE **# 2** 2350 Sqft (Gross) **4,80,00,000** 





TYPE **#** 3 2150 Sqft (Gross) **4,15,00,000**  TYPE **#** 4 2150 Sqft (Gross) **3,95,00,000** 

Total Estimated File Price is excluded from Stamp Duty, Advance Tax, E7 Tax, Any Tax (Required for Sub-Lease), Capital Value Tax, Capital Gain Tax, Registrar Fees, Lawyer Fees, Documentation Fees, Misc, Property Tax, Excise & Taxation, and All Utility Connections 1. Electric (Approval / Connection / Meter /P.M.T / Sub-Station / Grid Station / High & Low Tension Cables / Misc / All Material / Billing) Charges, 2. Gas (Connection / Meter / Main Line / Approval / Misc / All Material / Billing) Charges. 3. Water & Sewerage (Connection / Approval / Meter / Misc / All Material / R.O. Plant / Billing) are extra amount whatsoever decided by Company on later stages to be paid by the File Holder upon demand.



## PENT HOUSES P1 & P2 WITH PRIVATE TERRCE ON TOP FLOOR



**ROOF PLAN** 



<u>P1</u> <u>1687.65 Sqft + Terrace 1404.42 Sqft = 3089.07 SQFT</u> <u>Price: 625,00,000</u>



**PENT HOUSE -02** 

<u>P2</u> <u>1672.03 Sqft + Terrace 1151.46 Sqft = 2723.49 SQFT</u> <u>Price: 550,00,000</u>

## **3D VIEWS FOR PENT HOUSES**







## **Building RECEPTION**


























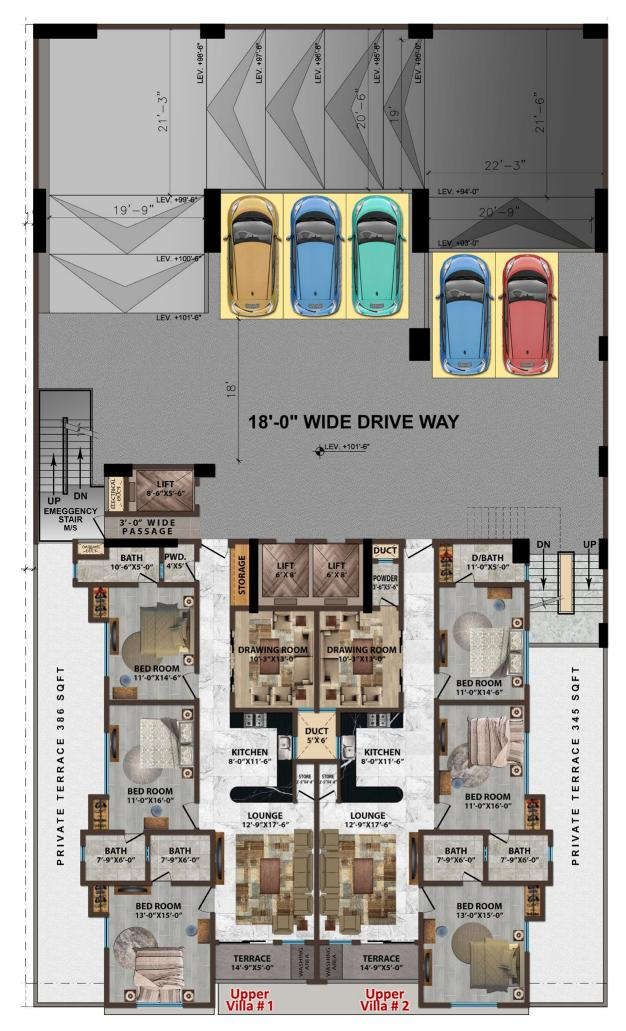


## CORRIDORS (3D)



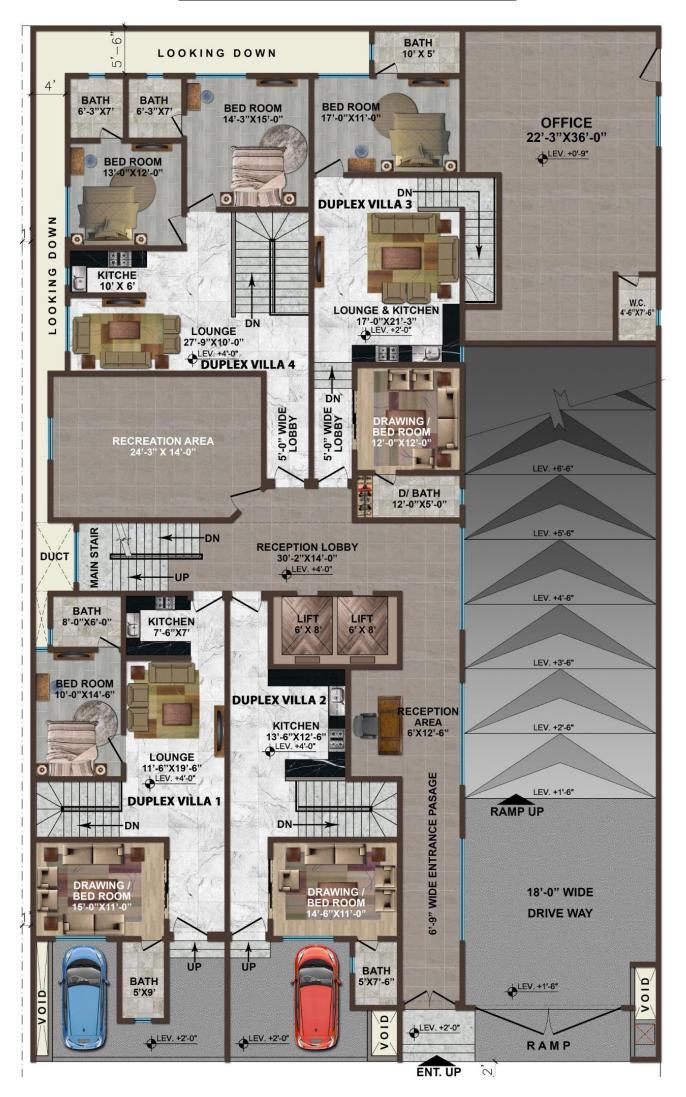


## UPPER VILLA PLANNING & RATES ON 9th LEVEL

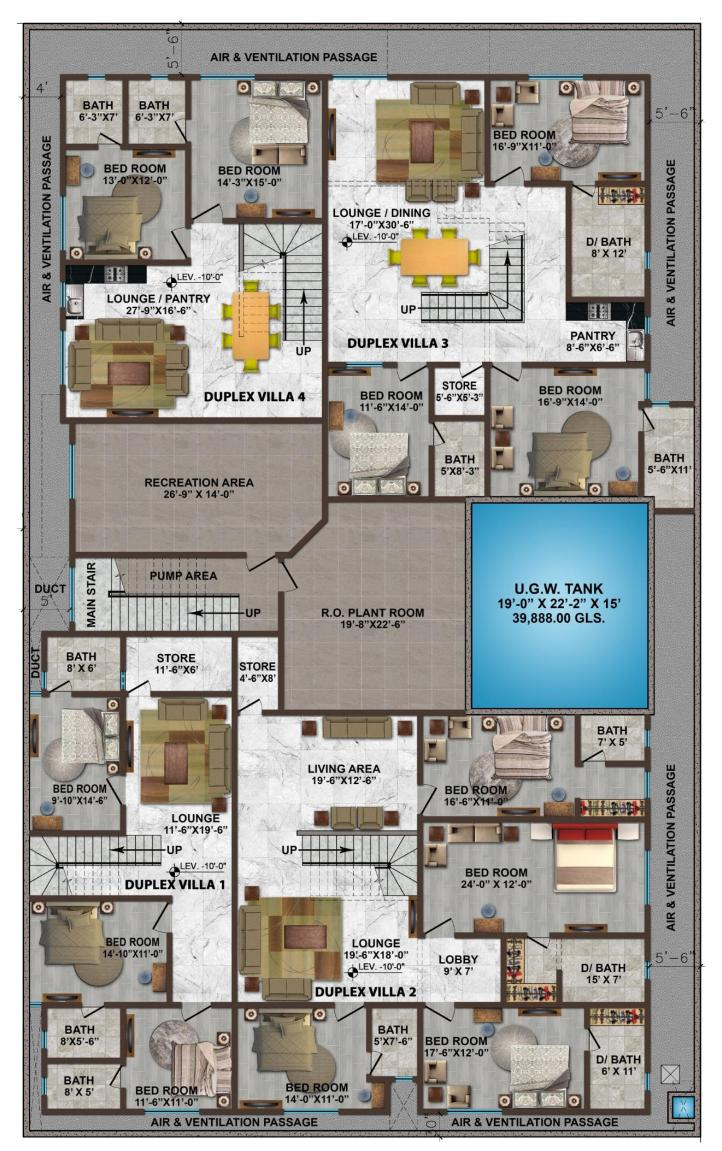


<u>Upper Villa 1</u> 2150 Sqft + 386 Sqft (Extra Terrace) <u>Rs.475,00,000</u> <u>Upper Villa 2</u> 2150 Sqft + 345 Sqft (Extra Terrace) <u>Rs.490,00,000</u>

## DUPLEX VILLA PLANNING ON GROUND FLOOR



#### **DUPLEX VILLA PLAN (BASEMENT)**



## PRICES OF RESIDENTIAL DUPLEX VILLAS AT GROUND FLOOR

#### Duplex Villa 1:-

(4 Bed DD, 1 PRIVATE PARKING, SEPARATE ENTRANCE, 2893 SQFT Gross) Rs. **520,00,000** 

#### Duplex Villa 2:-

(4 Bed DD, PRIVATE PARKING, SEPARATE ENTRANCE, 3100 SQFT Gross) Rs. 600,00,000

#### Duplex Villa 3:-

(4 Bed DD, LUXURY ROOM SIZES, 3400 SQFT Gross) Rs. 475,00,000

<u>Duplex Villa 4:-</u> (4 Bed + Lounge, LUXURY ROOM SIZES, 2600 SQFT Gross) Rs. 475,00,000

#### **PAYMENT SCHEDULE FOR ALL UNITS**

#### 30% WITHIN 3 MONTHS OF BOOKING. 500,000 PER MONTH FROM THE DATE OF BOOKING. BALANCE ON WORK COMPLETE

Total Estimated File Price is excluded from Stamp Duty, Advance Tax, E7 Tax, Any Tax (Required for Sub-Lease), Capital Value Tax, Capital Gain Tax, Registrar Fees, Lawyer Fees, Documentation Fees, Misc, Property Tax, Excise & Taxation, and All Utility Connections 1. Electric (Approval / Connection / Meter /P.M.T / Sub-Station / Grid Station / High & Low Tension Cables / Misc / All Material / Billing) Charges, 2. Gas (Connection / Meter / Main Line / Approval / Misc / All Material / Billing) Charges. 3. Water & Sewerage (Connection / Approval / Meter / Misc / All Material / R.O. Plant / Billing) are extra amount whatsoever decided by Company on later stages to be paid by the File Holder upon demand.



DOWNLOAD THE LATEST PDF FROM BY SCANNING THE BELOW Q R CODE



#### LAST UPDATED ON: Thursday, October 24, 2024

Disclaimer: All Picture, Plans, Layouts, Information, Data and Details included in this brochure are indicative only and may change at any time up to the final "as built" status in accordance with the final designs of the project and regulatory approvals and planning permission. Sub-lease shall be executed on 50% of the area define as gross above unit wise.